ACP-MxI Series AC Induction Motor

User's Guide





ANAHEIM AUTOMATION

4985 East Landon Drive, Anaheim, CA 92807 e-mail: info@anaheimautomation.com

(714) 992-6990 fax: (714) 992-0471 website: www.anaheimautomation.com

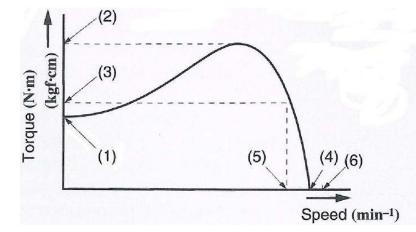
ACP-MxI AC Induction Motor Features

- Brushless Design for Long Life and Quiet Operation
- 110/220 VAC Input
- Single or Three Phase Input available
- Rated for Continuous Operation
- High Power Factor up to 0.8
- · Self Starting
- UL Certified (Model Dependent)
- Output from 6 to 150 Watts
- High Starting Torque for High Inertial Loads.
- Direct Replacement for some Panasonic AC Induction motors

General Description

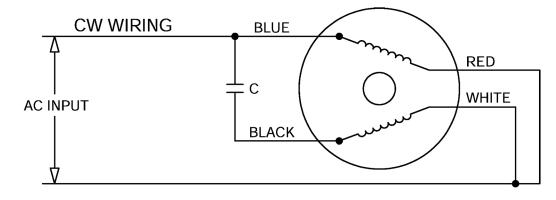
The ACP-MxI Series are fractional horsepower induction motors. ACP-MxI series provide users that need a simple solution. The ACP-MxI offers different sizes to accommodate your needs. These AC Induction motors can be customized to have a clutch and/or brake. ACP-MxI series operate at 120 or 220VAC, so there is no need for a transformer, just hook up and go! ACP-MxI series AC Induction motors can also be mated with other accessories, another reason to choose Anaheim Automation for your AC Induction motor projects.

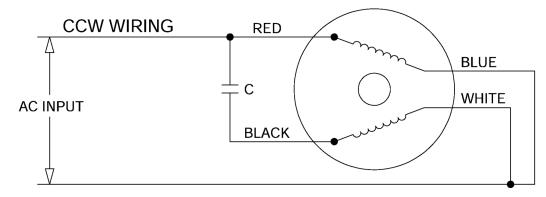
ACP-MxI series can be tailored with three phase AC Input. Three phase AC Induction motors are used when efficiency needs to be at its highest. A benefit of having a three phase AC Induction motor is without the need of a starting capacitor. Our three phase AC Induction motors offer great starting torque compared to other three phase AC induction motors.



- Speed-torque characteristics
 - (1) Starting torque
 - (2) Stalling torque
 - (3) Rated torque
 - (4) No load speed
 - (5) Rated speed
 - (6) Synchronous speed

Wiring Diagram





Part Number	uF	Voltage
ACP-M-2IK6A-A	2.5	250
ACP-M-3IK15A-A	4	250
ACP-M-4IK25A-A	6	250
ACP-M-5IK40A-A	8	250
ACP-M-5IK60A-AF	16	250
ACP-M-5IK90A-AF	20	250
ACP-M-5IK120A-AF	25	250
ACP-M-5IK150A-AF	36	250

Part Number	uF	Voltage
ACP-M-2IK6A-C	0.8	450
ACP-M-31K15A-C	1	450
ACP-M-4IK25A-C	1.5	450
ACP-M-5IK40A-C	2	450
ACP-M-5IK60A-CF	4	450
ACP-M-5IK90A-CF	5	450
ACP-M-5IK120A-CF	7	450
ACP-M-5IK150A-CF	8	450

Power Supply Requirements

It is recommended that the ACP-MxI Series be powered by 120 VAC for the ACP-M-xlxxx-Ax or 220 VAC for the ACP-M-xlxxx-Cx series.

Absolute Maximum Ratings

Input Voltage for ACP-M-xlxxx-Ax: 130 VAC Input Voltage for ACP-M-xlxxx-Cx: 240 VAC

Max Case Temperature: 80°C Storage Temperature: 0° to +50°C Temperature consideration: Use additional airflow and/or heatsinking to keep motor temperature under 80°C.

Part Number	Poles	No Load Speed (RPM)	Rated Load Speed (RPM)	Starting Current (A)	Rated Current (A)	Starting Torque (oz-in)	Rated Torque (oz-in)	Maximum Torque (oz-in)
ACP-M-2IK6A-A	4	1800	1550	0.41	0.25	5.7	7.2	14.4
ACP-M-3IK15A-A	4	1800	1600	0.59	0.34	12.5	12.5	25
ACP-M-4IK25A-A	4	1800	1500	0.91	0.49	19.4	25	50
ACP-M-5IK40A-A	4	1800	1575	1.5	0.74	33.3	37.5	75
ACP-M-5IK60A-AF	4	1800	1550	2.2	1.06	62.5	52.7	105.4
ACP-M-5IK90A-AF	4	1800	1625	3.1	1.7	66	73.6	147.2
ACP-M-5IK120A-AF	4	1800	1610	2.85	1.65	107	101	202
ACP-M-5IK150A-AF	4	1800	1512	3.3	2.61	126.4	137.5	275

Part Number	Poles	No Load Speed (RPM)	Rated Load Speed (RPM)	Starting Current (A)	Rated Current (A)	Starting Torque (oz-in)	Rated Torque (oz-in)	Maximum Torque (oz-in)
ACP-M-2IK6A-C	4	1800	1550	0.21	0.13	5.7	7.2	14.4
ACP-M-3IK15A-C	4	1800	1600	0.3	0.17	12.5	12.5	25
ACP-M-4IK25A-C	4	1800	1625	0.55	0.24	19.4	25	50
ACP-M-5IK40A-C	4	1800	1590	0.75	0.31	33.3	37.5	75
ACP-M-5IK60A-CF	4	1800	1550	1.1	0.54	62.5	52.7	105.4
ACP-M-5IK90A-CF	4	1800	1625	1.6	0.85	66	73.6	147.2
ACP-M-5IK120A-CF	4	1800	1615	1.52	0.92	119	104	208
ACP-M-5IK150A-CF	4	1800	1560	1.7	1.07	130	130	260

Part Number	Poles	No Load Speed (RPM)	Rated Load Speed (RPM)	Starting Current (A)	Rated Current (A)	Starting Torque (oz-in)	Rated Torque (oz-in)	Maximum Torque (oz-in)
ACP-M-4IK25A-S	4	1800	1650	0.52	0.19	54	20	60
ACP-M-5IK40A-S	4	1800	1675	1	0.27	91	32	96
ACP-M-5IK60A-SF	4	1800	1675	1.4	0.4	119	48.6	145.8
ACP-M-5IK90A-SF	4	1800	1675	2.1	0.56	208	73.6	220.8
ACP-M-5IK120A-SF	4	1800	1600	2.6	0.8	312	104	312
ACP-M-5IK150A-SF	4	1800	1570	3.1	1	336	132	396

Dimensions

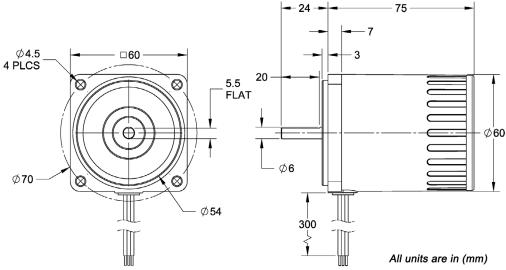


Figure 4: Dimensions for ACP-M-2IK6A-(A)(C)V

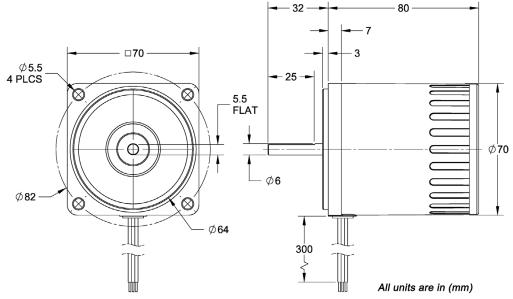


Figure 5: Dimensions for ACP-M-3IK15A-(A)(C)V

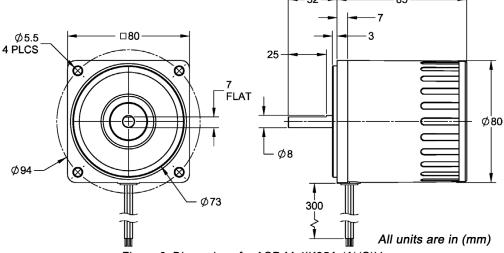


Figure 6: Dimensions for ACP-M-4IK25A-(A)(C)V

Dimensions

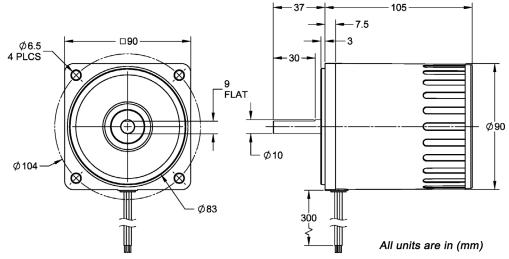


Figure 7: Dimensions for ACP-M-5IK40A-(A)(C)V

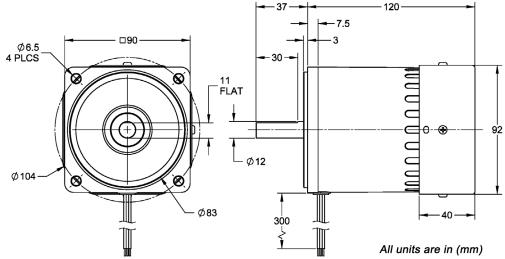


Figure 8: Dimensions for ACP-M-5IK60A-(A)(C)V

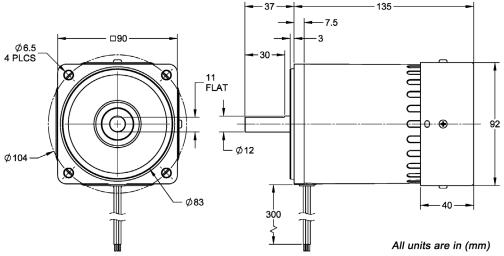


Figure 9: Dimensions for ACP-M-5IK90A-(A)(C)V, ACP-M-5IK120A-(A)(C)V, ACP-M-5IK150A-(A)(C)V

AC Induction Motor FAQ

What happens if I remove the internal brake mechanism of an AC induction reversible motor? Can I then use it as a regular AC induction motor?

An AC reversible motor is an AC induction motor, but is made different. An AC reversible motor has it coils wound specifically for the application of a quick reversal movement. The AC reversible motor has it primary and secondary coils altered. Having a different ratio between the primary and secondary coils, its starting torque characteristics will be changed. This change makes it have the instant reversing characteristics. Moreover, the capacitor has been changed also to increase the starting torque. Therefore, removing just the internal brake mechanism won't help make the reversible motor run continuously.

Why do AC induction reversible motors have a 30 minute rating?

Due to the construction and the purpose of the AC reversible motor, it won't allow running more than 30 minutes. The reason being is that a reversible motor requires a higher input power than an AC induction motor. The higher input power is used for the increased starting torque and instant reversing characteristics. There are higher losses in an reversible motor than a regular AC induction motor. Running the motor for more than 30 minutes can cause the motor to burn up. Therefore, for maximum performance, it is recommended for 30 minutes of use at a time.

Can I run an AC induction reversible motor longer than 30 minutes?

You can increase the running time of the motor if heating considerations are taken care of. The motor casing should be below 80 degrees Centigrade.

Can I run an AC induction reversible motor 30 minutes in one direction then 30 minutes in the other?

The 30 minute rating is for the total time that the motor is on, regardless of direction.

Can I use a solid state relay (SSR) to switch the direction?

When using a SSR to switch direction, please allow at minimum of 100ms before switching to the other direction.

Can I use a capacitor other than the one it came with?

The capacitor that came with the motor was chosen for optimum stability and performance. When using another capacitor, use the recommended capacitance and voltage values when obtaining another capacitor. The use of non-polarized capacitors should be used. For example, Electrolytic capacitors should not be used.

What happens if I use a different capacitor value other what has been given?

When using a different capacitor value, the AC induction motor may or may not start up. Erratic startup can also occur when using different capacitor values.

COPYRIGHT

Copyright 2012 by Anaheim Automation. All rights reserved. No part of this publication may be reproduced, transmitted, transcribed, stored in a retrieval system, or translated into any language, in any form or by any means, electronic, mechanical, magnetic, optical, chemical, manual, or otherwise, without the prior written permission of Anaheim Automation, 910 E. Orangefair Lane, Anaheim, CA 92801.

DISCLAIMER

Though every effort has been made to supply complete and accurate information in this manual, the contents are subject to change without notice or obligation to inform the buyer. In no event will Anaheim Automation be liable for direct, indirect, special, incidental, or consequential damages arising out of the use or inability to use the product or documentation.

Anaheim Automation's general policy does not recommend the use of its' products in life support applications wherein a failure or malfunction of the product may directly threaten life or injury. Per Anaheim Automation's Terms and Conditions, the user of Anaheim Automation products in life support applications assumes all risks of such use and indemnifies Anaheim Automation against all damages.

LIMITED WARRANTY

All Anaheim Automation products are warranted against defects in workmanship, materials and construction, when used under Normal Operating Conditions and when used in accordance with specifications. This warranty shall be in effect for a period of twelve months from the date of purchase or eighteen months from the date of manufacture, whichever comes first. Warranty provisions may be voided if products are subjected to physical modifications, damage, abuse, or misuse.

Anaheim Automation will repair or replace at its' option, any product which has been found to be defective and is within the warranty period, provided that the item is shipped freight prepaid, with previous authorization (RMA#) to Anaheim Automation's plant in Anaheim, California.

TECHNICAL SUPPORT

If you should require technical support or if you have problems using any of the equipment covered by this manual, please read the manual completely to see if it will answer the questions you have. If you need assistance beyond what this manual can provide, contact your Local Distributor where you purchased the unit, or contact the factory direct.

ANAHEIM AUTOMATION